Feeding ecology of two populations of *Sceloporus minor* (Squamata: Phrynosomatidae) inhabiting contrasting environments in central Mexico

Aaron García-Rosales¹, Raciel Cruz-Elizalde¹, Aurelio Ramírez-Bautista¹ & Vicente Mata-Silva²

¹⁾ Laboratorio de Ecología de Poblaciones, Centro de Investigaciones Biológicas, Instituto de Ciencias Básicas e Ingeniería, Universidad Autónoma del Estado de Hidalgo, Km 4.5 carretera Pachuca-Tulancingo, 42184, Mineral de La Reforma,

Hidalgo, México

²⁾ Department of Biological Sciences, The University of Texas at El Paso, El Paso, Texas, USA Running head: Feeding Ecology of Two Populations of Sceloporus minor

Corresponding author: AURELIO RAMÍREZ-BAUTISTA, e-mail: ramibautistaa@gmail.com

Manuscript received: 4 October 2018 Accepted: 5 February 2019 by EDGAR LEHR

Abstract. Food resources have a significant effect on many characteristics of living organisms, such as growth, reproduction, and tissue repair, among others. These resources, however, can vary among localities and seasons of the year. In this study, we examined the feeding ecology of the lizard Sceloporus minor from two localities (La Manzana and El Enzuelado, Hidalgo) with contrasting environments in central Mexico. The analysis of the stomach contents revealed an omnivorous diet, composed by 14 prey categories. Comparing the two study sites, lizards from La Manzana consumed 13 prey categories, and lizards from El Enzuelado consumed 11 categories of prey. In both localities, adult coleopterans, hymenopterans, orthopterans, and plant matter showed the highest values of food importance. By sex, males and females from La Manzana consumed 11 prey categories each, whereas in El Enzuelado males consumed eight prey categories and females consumed 10 prey categories. By season, lizards consumed a higher number of prey categories in the dry season than in the wet season for both La Manzana and El Enzuelado. Niche breadth values were low by population, sex, and season; however, the overlapping values were high. The volume of stomach contents was not correlated with male and female SVL in either population. However, the volume of stomach content in females varied significantly through the three stages of the reproductive cycle, vitellogenesis, embryonic development, and post-reproductive period. Results showed that the diet of both populations of S. minor is omnivore, consuming mainly insects and plant material. Low diet amplitude and a high overlap between populations, sexes, and seasons of the year, indicated that these populations have a high preference for specific prey items. This study expands the knowledge of the feeding ecology of this species and, consequently, of their populations. Additionally, it provides specific information regarding the effect of food on female reproductive traits throughout the year.

Key words. Food resources, lizards, niche breadth, omnivorous diet, diet overlap, populations.

Introduction

Different populations of single species can display variation in their ecological, morphological, and behavioral attributes (MICHAUD & ECHTERNACHT 1995, HERNÁNDEZ-SALINAS et al. 2014). Variation of these characteristics are due to specific environmental conditions of the habitats where those populations are found, such as different intervals of temperature, humidity, or variation of the latter during the periods of drought and rain (HORVÁTHOVÁ et al. 2013, DU et al. 2014). Likewise, this variation can be due also to ecological factors, such as microhabitat availability, feeding habits, predation intensity, and population density (DUNHAM 1982, BENABIB 1994). Food resources are an indispensable component for the maintenance and development of life history traits, such as growth rate, survival, reproduction, and tissue repair in lizard species (VITT & CALDWELL 2009); therefore, quality and quantity of food consumed by lizards will have an influence on these characteristics (SIMON 1975, BALL-INGER & CONGDON 1980). The food spectrum used by lizards is determined by different factors, such as quality and quantity of the food in the environment and foraging mode (MCLAUGHLIN 1989, PERRY 2007). Historically, two foraging modes have been suggested, "active foraging," where lizards actively search for their food (MILES et al. 2007, PERRY 2007), and "sit and wait" foraging, displayed when individuals perch on a site and subdue and eat any

prey that passes nearby (SCHOENER 1971, HUEY & PIANKA 1981, MCLAUGHLIN 1989, MILES et al. 2007). These foraging modes are generally maintained among species of the families Iguanidae, Phrynosomatidae, Agamidae, and Teiidae (MILES et al. 2007). Some species within these families, however, show another strategy of foraging, and are regarded as sit and wait or active foragers (COOPER & WHITING 2000, REILLY et al. 2007). In this sense, in general, foraging mode, including prey preference in diverse lizard groups is influenced by phylogeny rather than environmental and ecological factors (VITT & PIANKA 2005, MILES et al. 2007).

In addition to foraging mode, prey diversity of lizards is determined by the availability of food resources in the environment. Prey availability is determined by seasonal environmental conditions, such as precipitation and intraand interspecific competition (HUEY & PIANKA 1981, NGO et al. 2015). Therefore, diet is an aspect that can vary both within and among populations in lizard species (REILLY et al. 2007, Hawlena & Pérez-Mellado 2009, Wasiolka et al. 2009). For example, variation has been reported in diet composition of lizard populations of islands and mainland environments (DUTRA et al. 2011, HERNÁNDEZ-SALI-NAS et al. 2016), and among populations inhabiting different mainland environments (PARKER & PIANKA 1975, NGO et al. 2015). Therefore, diet among populations of a single species is determined by the type, size, and abundance of prey (VITT & COLLI 1994, HERREL et al. 2001). On the other hand, within a population, the diet of individuals can be limited by morphological and/or physiological factors. For example, morphological structures, such as SVL, head size, and structure of the jaw, limit the quantity and size of the prey that an individual is able to eat (ALDAPE-LÓPEZ et al. 2009). The amount of food consumed by gravid females is lower than that consumed by non-gravid females. In the former, the size of the body cavity (abdomen) is an important restriction to continue feeding as they carry the embryos (Méndez-De LA CRUZ et al. 1992). Additionally, prey intake of gravid female lizards is limited physiologically because of a lack of appetite resulting from high progesterone production (CREWS & GARRICK 1980).

PYKE et al. (1977) demonstrated that the diet of an organism is optimal when it maximizes the energetic gains from the consumption of prey available in the environment; thus, lizards will choose prey types with greater energetic value (BARBAULT & MAURY 1981). Seasonal environmental conditions, such as precipitation and temperature, regulate prey diversity and abundance (BALLINGER 1977, BALLINGER & BALLINGER 1979), causing lizard diets to vary according to seasonal prey availability in the environment (DURTSCHE 1995).

The genus *Sceloporus* (Phrynosomatidae) is currently represented by around 106 species (UETZ et al. 2018), which show a high variation in feeding behaviors (PER-RY 2007), but most species have been classified as "sit and wait" foragers (COOPER 1995, REILLY et al. 2007). Based on their diet, the majority of species are regarded as carnivores (GADSDEN-ESPARZA & PALACIOS-ORONA 1995, LEYTE-MANRIQUE & RAMÍREZ-BAUTISTA 2010), with a few

104

species reported as being omnivorous (SMITH & MILSTEAD 1971, BALLINGER 1981, MÉNDEZ-DE LA CRUZ et al. 1992).

Sceloporus minor (COPE, 1885) is a Mexican endemic lizard restricted to the central and northern regions of the country (WIENS et al. 1999). Previous studies on populations of S. minor have shown differences in synchrony of reproductive cycles between sexes and among populations (RAMÍREZ-BAUTISTA et al. 2008, 2014), colour pattern (Stephenson & Ramírez-Bautista 2012, García-ROSALES et al. 2017), and morphology (STEPHENSON 2010, RAMÍREZ-BAUTISTA et al. 2008, 2014, GARCÍA-ROSALES et al. 2017). Despite this information, currently there is no information regarding use of food resources between sexes and/or among populations of the species. Consequently, this study provides novel information on annual and seasonal diet composition among and within populations of S. minor, which is essential to understanding the ecology of this species.

Our main goal was to analyze the diet composition of two populations of S. minor from central Mexico that inhabit differing environments. Specifically, our aims were (i) to analyze the diets of each sex, between seasons (dry and wet), and populations (La Manzana and El Enzuelado), (ii) to determine the dietary niche breadth and overlap between sexes, populations, and seasons, (iii) to analyze the relationship between SVL and mandibular dimensions with stomach volume and prey size, respectively, and (iv) to evaluate the volume of stomach contents of females during pre-reproductive, reproductive, and postreproductive period. We hypothesized that, outside of the already known variation in reproductive and morphological characteristics among populations, as a result of environmental conditions (RAMÍREZ-BAUTISTA et al. 2008, 2014, GARCÍA-ROSALES et al. 2017), we would also expect to find dietary variation between sexes, populations, and seasons.

Material and methods Study area

This study was carried out with individuals of two populations located in differing environments, separated by a straight line distance of 65 km. The two localities are La Manzana (20°52'N, 99°13'W) and El Enzuelado (20°35'N, 98°37'W), and belong to the municipalities of Zimapan and San Agustín Metzquititlán, respectively, in the state of Hidalgo, Mexico. La Manzana is located at an elevation of 2,500 m, with vegetation composed of pine-oak forest (RZEDOWSKI 1978, STEPHENSON 2010), a mean annual temperature of 14°C, and precipitation of 565 mm. El Enzuelado is located at an elevation of 1,955 m, with vegetation represented by xerophilous scrub (RZEDOWSKI 1978), a mean annual temperature of 17.5°C, and precipitation of 496 mm (Pavón & Meza-Sánchez 2009). In both localities, the dry season extends from October to May, whereas the wet season is from June to September (PAVÓN & MEZA-SANCHEZ 2009).

Data collection

The analyzed specimens are housed at the Collection of Amphibians and Reptiles of the Centro de Investigaciones Biológicas, Universidad Autónoma del Estado de Hidalgo (Appendix 1), which were previously used in reproduction studies (see RAMÍREZ-BAUTISTA et al. 2014). These organisms were collected monthly from April 2008 to March 2009 in both localities. Lizards were humanely euthanized with a dose of anesthesia, later fixed with 10% formalin and then preserved in 70% ethanol (see RAMÍREZ-BAUTISTA et al. 2014). For all individuals, we recorded measurements of morphological characteristics such as snout–vent length (SVL: measured to the nearest \pm 0.01 mm), jaw length (JL: \pm 0.01 mm), and jaw width (JW: \pm 0.01 mm) using a digital caliper; also, we recorded body mass of specimens using a Pesola spring scale (0.01 g).

Laboratory work and data analysis

The stomachs of the analyzed organisms were removed and weighed using an analytical balance (precision 0.0001 g). The stomach contents were removed and placed in Petri dishes where their dimensions of length, width, and height were recorded using a digital caliper (LEYTE-MANRIQUE & RAMÍREZ-BAUTISTA 2010). Each prey volume (mm³) was obtained using the formula for the volume of an ellipsoid (Duré et al. 2009): $V = 4/3\pi$ (length/2) $(width/2)^2$. Different types of prey were identified at the taxonomic ordinal level (TRIPLEHORN & JOHNSON 2005). Holometabolous insects (with complete metamorphosis) were classified into larval and adult stages, and each was considered as independent categories (ALDAPE-LÓPEZ et al. 2009, GADSDEN et al. 2011). Plant material also was considered a diet category in the diet analysis (FERIA-OR-TIZ et al. 2001).

We calculated the Importance Value (ViI; ACOSTA 1982) of each prey item consumed by males and females from both populations utilizing the formula: ViI = P'i + A'i + C'i; where ViI = importance value of the taxon i, P'i = Pi/ Σ Pi (Pi = total weight of the taxon i; Σ Pi = total weight of all taxa), A'i = Ai/ Σ Ai (Ai = number of prey that belong to taxon i; Σ Ai = total number of prey), C'i = Ci/ Σ Ci (Ci = number of stomachs that contained taxon i; Σ Ci = total number of stomachs); ViI was calculated by population, sex, and season (dry and wet).

We calculated niche breadth using the LEVIN's standardized niche index (HURLBERT 1978), with the formula $B_A = ((1/\Sigma pi^2)-1)/N-1$, where: pi is the proportion (number of individuals) each prey category with respect to the total number of preys found in each group (sex or population), and N is the number of prey category in the diet of individuals. Diet overlap was assessed using PIANKA'S O_{jk} index (PIANKA 1973), with the formula

$$O_{jk} = \Sigma^{N} P_{ij} P_{ik} / \sqrt{\Sigma^{N} P_{ij}^{2} \Sigma^{N} P_{ij}^{2}},$$

where P_{ij} and P_{ik} are the proportions of the i resource used by group (sex or population) j and k, respectively. Both breadth and overlap were calculated between sexes and seasons, dry (October–May) and wet (June–September) for each population and between populations. Both indices were performed by using the Ecological Methodology software, version 6.1.1 (KREBS 1999).

We used a MANOVA test to assess differences in volume of stomach contents and prey abundance (number of prey items in the stomach) consumed between sexes and seasons (dry and wet) within and between populations. For this analysis, the response variables (volume and prey abundance) were orthogonalized with the formula Z = $(\overline{\mathbf{x}} - \boldsymbol{\mu}) / \sigma$, thus standardizing the data. Additionally, we used a Factorial ANOVA test to estimate differences of stomach content volume of females from each population by considering three stages of the reproductive cycle, vitellogenesis (July-November), embryonic development (November-April), and post-reproductive period (April-June) for both populations (RAMÍREZ-BAUTISTA et al. 2014). Finally, we evaluated with Pearson correlations the relationships between SVL of the lizards with the volume of stomach contents (the total volume considering all preys in the stomach) and number of total prey, as well as JL and JW with complete prey body volume (total body volume of the prey was included only when these were found complete), all the variables used in the Factorial ANOVA and in the correlation were transformed to \log_{10} to meet the assumptions of normality (ZAR 1999).

Results

Diet composition by species, populations and sexes

A total of 145 lizards was analyzed, 71 from La Manzana (39 females and 32 males) and 74 from El Enzuelado (37 females and 37 males). One specimen from El Enzuelado had an empty stomach, and, therefore, it was not considered in the analysis. From the 144 specimens with stomach contents, we identified a total of 1,463 prey items belonging to 14 different prey categories (Table 1). Of the total prey number recorded, 929 were consumed by lizards from La Manzana and 534 from El Enzuelado. Based on prey weight, it was revealed that the diet of the lizards from both populations is composed mainly of insects (84.4%), followed by plant material (17.0%), arachnids (0.06%), and gastropods (0.002%; Table 1).

The data on diet of lizards from La Manzana showed 13 prey categories (Table 1), represented by insect groups (84.61%), arachnids, and plant material (7.69%, each; Tables 1, 2). The categories of Hymenoptera, adult Coleoptera (A), plant material, and Hemiptera showed the highest values of food importance (ViI), as well as the greater number of consumed prey in the population (Table 1), and throughout the entire sampling period (Fig. 1a). When analyzing the diet by sex, we found that both sexes used 11 prey categories, but differed with respect to consumed prey type (Table 2). In both sexes, the consumed diet categories of Hymenoptera, Coleoptera and plant material showed the highest values of ViI, which were 1.368, 0.768,

Table 1. Dietary composition of *Sceloporus minor* from La Manzana and El Enzuelado. N = number of items, N = percentage of N, F = frequency of occurrence, N = percentage of F, W = weight (g) of prey category, N = percentage of W, and ViI = value of feeding importance. A = adult, L = larvae.

				La Manz	ana		El Enzuelado								
Prey categories	Ν	%N	F	%F	W	%W	ViI	Ν	%N	F	%F	W	%W	ViI	
Araneae	2	0.215	2	1.015	0.008	0.092	0.013	6	1.124	6	2.927	0.115	0.695	0.047	
Coleoptera (A)	172	18.515	50	25.381	2.198	27.092	0.710	219	41.011	58	28.293	5.972	36.111	1.054	
Coleoptera (L)	2	0.215	1	0.508	0.037	0.459	0.012	2	0.375	2	0.976	0.313	1.890	0.032	
Dermaptera	1	0.108	1	0.508	0.003	0.035	0.006	1	0.187	1	0.488	0.003	0.021	0.007	
Diptera	2	0.215	1	0.508	0.001	0.006	0.007								
Hemiptera	25	2.691	17	8.629	0.367	4.518	0.158	31	5.805	18	8.780	0.409	2.476	0.171	
Homoptera	8	0.861	4	2.030	0.005	0.063	0.030	1	0.187	1	0.488	0.000	0.002	0.007	
Hymenoptera	657	70.721	69	35.025	3.814	47.019	1.528	171	32.022	35	17.073	1.069	6.462	0.556	
Lepidoptera (A)	4	0.431	6	3.046	0.232	2.864	0.063								
Lepidoptera (L)	11	1.184	1	0.508	0.037	0.459	0.022	3	0.562	3	1.463	0.147	0.891	0.029	
Orthoptera	5	0.538	5	2.538	0.121	1.487	0.046	71	13.296	52	25.366	6.268	37.905	0.766	
Phasmida	1	0.108	1	0.508	0.105	1.294	0.019								
Gasteropoda								1	0.187	1	0.488	0.003	0.021	0.007	
Plant Material	39	4.198	39	19.797	1.185	14.613	0.386	28	5.243	28	13.659	2.237	13.527	0.324	
Totals	929	100	197	100	8.112	100		534	100	205	100	16.537	100		

Table 2. Dietary composition of *Sceloporus minor* from La Manzana and El Enzuelado by sex (male and female). N = number of items, F = frequency of occurrence, W = weight (g) of prey category, and ViI = value of feeding importance. A = adult, L = larvae.

		La Manzana									El Enzuelado							
Prey Categories		Male				Female				Male					Female			
	Ν	F	W	ViI	Ν	F	W	ViI	Ν	F	W	ViI	Ν	F	W	ViI		
Araneae					2	2	0.008	0.024	3	3	0.059	0.048	3	3	0.056	0.048		
Coleoptera (A)	66	23	1.561	0.768	106	27	0.637	0.616	101	26	3.449	1.046	118	32	2.522	1.082		
Coleoptera (L)	6	2	0.138	0.068	2	1	0.037	0.023	1	1	< 0.001	0.014	1	1	0.312	0.061		
Dermaptera	1	1	0.003	0.014									1	1	0.026	0.017		
Diptera	1	1	< 0.001	0.014	1	1	< 0.001	0.011										
Hemiptera	13	7	0.304	0.177	12	10	0.062	0.131	21	14	0.316	0.258	10	4	0.093	0.086		
Homoptera	7	3	0.005	0.053	1	1	< 0.001	0.011					1	1	< 0.001	0.013		
Hymenoptera	235	31	1.725	1.368	422	39	2.089	1.694	45	17	0.210	0.384	126	18	0.859	0.714		
Lepidoptera (A)	1	1	0.006	0.015	3	2	0.095	0.051										
Lepidoptera (L)					5	4	0.095	0.073	3	3	0.147	0.057						
Orthoptera	2	2	0.093	0.047	3	3	0.028	0.041	33	27	4.157	0.820	38	26	2.112	0.703		
Phasmida	1	1	0.105	0.036														
Gasteropoda													1	1	0.003	0.014		
Plant Material	20	20	0.778	0.439	19	19	0.408	0.325	15	15	1.646	0.374	13	13	0.591	0.262		
Totals	353	92	4.717		576	109	3.458		222	106	9.985	3	312	100	6.574	3		

and 0.439 for males, and 1.694, 0.616, and 0.325 for females, respectively (Table 2).

We recorded 11 dietary categories for the lizard population of El Enzuelado (Table 1), with insects (72.7%) being the most important prey category, followed by arachnids, gastropods, and plant material, 9.09% each (Tables 1, 2). The dietary categories of Coleoptera (A), Orthoptera, Hymenoptera, and plant material showed the highest value of ViI, as well as the greatest number of consumed prey (Table 1), and the same dietary categories also were the most important throughout the sampling period (Fig. 1b). When analyzing the diet by sex, males consumed eight prey categories, and females 10 (Table 2). With respect to males, the prey in the categories of Coleoptera (A), Orthoptera, Hymenoptera, and plant material showed the greater values of ViI, with 1.046, 0.820, 0.338, and 0.374, respec-

tively. Alternatively, females consumed prey from the same categories as males, but the importance of order varied; with the most important prey being Coleoptera (A; 1.082), Hymenoptera (0.714), Orthoptera (0.703), and plant material (0.262; Table 2).

Dietary composition by season

Dietary composition varied between seasons in each population. There was a higher prey number in the dry season (October–May) than in the wet season (June–September; Table 3 and Appendix 2) for both populations. A total of 13 diet categories were reported for La Manzana during the dry season, where Hymenoptera, Coleoptera (A), and plant material showed the highest values of ViI (Table 3 and Appendix 2). Only seven dietary categories were recorded during the wet season, with Hymenoptera, Coleoptera (A), and plant material showing the highest values of ViI (Table 3 and Appendix 2). With respect to the population from El Enzuelado, a total of 10 dietary categories were registered during the dry season, where Coleoptera (A), Orthoptera and Hymenoptera had the highest values of ViI (Table 3 and Appendix 2); while a total of eight diet categories were recorded during the wet season, being Coleoptera (A), Orthoptera, Hymenoptera and Hemiptera, the categories with the highest values of ViI (Table 3 and Appendix 2).

When the values of ViI of prey categories were analyzed by population, season, and sex, it was revealed that Hymenoptera, Coleoptera (A), and plant material were the dietary categories with the highest values of ViI for both males and females from La Manzana, and for both seasons (Table 3). ViI, however, varied for the population of El En-

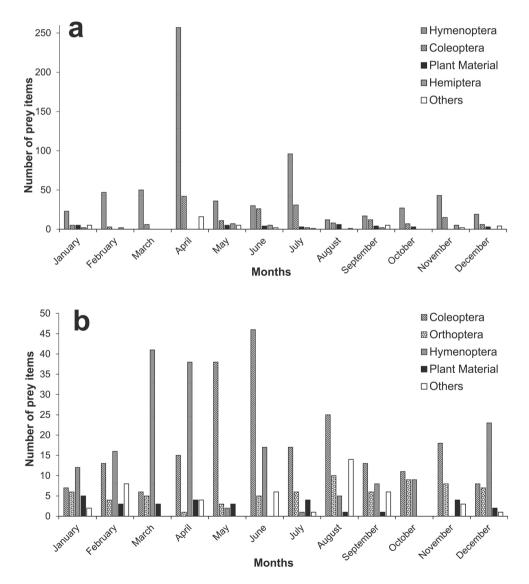


Figure 1. Abundance of prey items of the principal diet categories throughout the year in La Manzana (a) and El Enzuelado (b). The remaining categories with low value of importance shown in Table 1 are lumped into the category termed "Others."

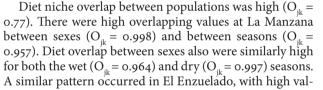
Table 3. Value of feeding importance (ViI) of males and female from La Manzana and El Enzuelado by seasons (Dry and Rainy). A = adult, L = larvae.

		La Mai	nzana		El Enzuelado							
Prey Categories	Rainy-Male	Rainy-Female	Dry-Male	Dry-Female	Rainy-Male	Rainy-Female	Dry-Male	Dry-Female				
Araneae				0.041	0.103	0.101	0.023	0.022				
Coleoptera (A)	1.122	0.840	0.584	0.497	1.431	1.174	0.867	1.040				
Coleoptera (L)				0.039	0.099		0.023	0.087				
Dermaptera			0.022					0.026				
Diptera			0.021	0.019								
Hemiptera	0.042	0.180	0.252	0.099	0.469	0.223	0.164	0.021				
Homoptera			0.079	0.019				0.020				
Hymenoptera	1.103	1.198	1.484	1.978	0.264	0.446	0.479	0.843				
Lepidoptera (A)	0.045	0.037		0.059								
Lepidoptera (L)	0.148	0.068	0.027	0.075			0.050					
Orthoptera	0.044		0.052	0.070	0.504	0.866	0.920	0.622				
Phasmida			0.057									
Gasteropoda						0.040						
Plant Material	0.495	0.679	0.423	0.104	0.130	0.148	0.474	0.319				

zuelado, since in addition to the prey categories previously mentioned for La Manzana, also Orthoptera and Hemiptera showed high values of ViI (Table 3). analyzed by sex, season and sex/season the lizards from La Manzana showed the lowest value compared to the lizards from El Enzuelado (Fig. 2).

Breadth and overlap of food niche

Diet niche breadth was lower at La Manzana ($B_A = 0.07$) than El Enzuelado ($B_A = 0.24$). When each population was



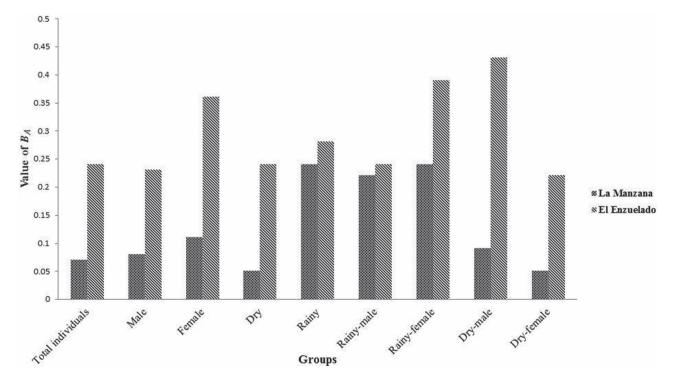


Figure 2. Diet niche breadth by population (La Manzana and El Enzuelado), sex, season, and sex/season.

ues of diet overlap between sexes ($O_{jk} = 0.917$), seasons ($O_{jk} = 0.839$), and between sexes by season (wet, $O_{jk} = 0.929$; dry, $O_{ik} = 0.94$).

Variation in stomach content volume, prey number and correlation analysis

The MANOVA test showed significant differences with respect to diet between localities (Wilks' lambda = 0.918, $F_{2, 135} = 6.05$, P = 0.003) and between sexes (Wilks' lambda = 0.949, $F_{2, 135} = 3.66$, P = 0.028). However, with respect to the number of stomach prey, significant differences were observed only between localities ($F_1 = 5.8$, P = 0.026). Lizards from La Manzana consumed a higher number of prey items ($\overline{x} = 12.5 \pm 2$) than lizards from El Enzuelado ($\overline{x} = 7 \pm 0.5$). However, significant differences were not observed between seasons (Wilks' lambda = 0.996, $F_{2, 135} = 0.23$, P = 0.78), localities/sexes (Wilks' lambda = 0.998, $\overline{F}_{2, 135} = 0.16$, P = 0.84), localities/seasons (Wilks' lambda = 0.998, $\overline{F}_{2, 135} = 0.16$, P = 0.57) or localities/sexes/seasons (Wilks' lambda = 0.99, $\overline{F}_{2, 135} = 0.55$, P = 0.57) or localities/sexes/seasons (Wilks' lambda = 0.997, $\overline{F}_{2, 135} = 0.27$, P = 0.12). There were significant differences in stomach content

There were significant differences in stomach content volume during the different stages of the reproductive period in females for both populations ($F_{2,70} = 13.4$, P < 0.001). Females had a high stomach content volume during postpartum ($\overline{x} = 5,811.22 \text{ mm}^3$, La Manzana; $\overline{x} = 4,696.37 \text{ mm}^3$, El Enzuelado), followed by vitellogenesis ($\overline{x} = 2,160.27 \text{ mm}^3$, La Manzana; $\overline{x} = 3,220.97 \text{ mm}^3$, El Enzuelado), and embryonic development ($\overline{x} = 1,157.68 \text{ mm}^3$, La Manzana; $\overline{x} = 2,496.74 \text{ mm}^3$, El Enzuelado). However, there were no differences between populations ($F_{1,70} = 0.65$, P = 0.42).

A correlation analysis showed a relationship between SVL and stomach content volume of lizards from La Manzana (r = 0.29, P = 0.01), but not between SVL and total prey number (r = -0.11, P = 0.32). A similar pattern occurred with lizards from El Enzuelado, where SVL was correlated with stomach content volume (r = 0.26, P = 0.02), but not with total prey number (r = -0.11, P = 0.32). When analyzed by sex in La Manzana there were no observed relationships between SVL and stomach contents volume for males (r = 0.027, P = 0.13), females (r = 0.26, P = 0.10), or with total number of prey (males, r = -0.05, P = 0.78; females, r = -0.07, P = 0.063). A similar pattern occurred at El Enzuelado, where SVL was not correlated with stomach content volume in males (r = 0.25, P = 0.13) or females (r = 0.25, P = 0.13), and there was no correlation with total prey number (males, r = 0.14, P = 0.39; females, r = 0.01, P = 0.93). Finally, a positive correlation was found only between JL and volume of complete prey for lizards from El Enzuelado (r = 0.45, P = 0.02).

Discussion

Our results regarding the diet of both populations of *Sceloporus minor* indicated that this species is omnivorous. The

highest proportion of prey categories was represented by insects; however, plant material was always part of the diet of lizards from both populations (Table 1). Dominance of insects in the diet of S. minor is similar to that of other species in the genus, such as S. grammicus WIEGMANN, 1828 (Leyte-Manrique & Ramírez-Bautista 2010), S. jarrovii COPE, 1875 (GADSDEN et al. 2011), S. torquatus WIEGMANN, 1828 (FERIA-ORTÍZ et al. 2001), among others; and also similar to that of species in other genera [Eutropis multifasciata KUHL, 1820 (NGO et al. 2014); Anolis (= Norops) nebulosus WIEGMANN, 1834 (HERNÁNDEZ-SALI-NAS et al. 2016); Xenosaurus mendozai NIETO-MONTES DE OCA et al. 2013 (ZAMORA-ABREGO & ORTEGA-LEÓN 2016); Tropidurus torquatus WIED-NEUWIED, 1820 (SIQUEIRA et al. 2013)]. Insects in the diet of lizards of small size should provide the best nutrients for growth, development, and daily activities (GADSDEN et al. 2011, ZAMORA-ABREGO & ORTEGA-LEÓN 2016), contrary to medium-sized species or large-sized species that generally feed on plant or other type of animal material (РІАNKA & VITT 2003).

The most consumed groups by females and males from both populations were Hymenoptera, Coleoptera (adults), Orthoptera, Hemiptera, and plant material. This pattern is similar to those reported for its congeneric species, including S. mucronatus COPE, 1885 (Méndez-De LA CRUZ et al. 1992), S. poinsetti BAIRD & GIRARD, 1852 (BALLINGER 1981), or related species, such as S. jarrovii (GADSDEN et al. 2011, LEACHÉ et al. 2016). With regard to S. jarrovii, Hymenoptera (ants), Coleoptera and Isoptera were the main prey categories consumed (MéNDEZ-DE LA CRUZ et al. 1992; GADSDEN et al. 2011). However, in the populations we studied, Isoptera was not part of the diet of S. minor; suggesting that this prev group does not inhabit these environments or if it does, it is probably not abundant enough to be part of the diet of these lizards, or simply these lizards did not consume this type of prey.

Plant material was consumed with high frequency by S. minor, a pattern similar to that of other lizard species such as S. mucronatus (MéNDEZ-DE LA CRUZ et al. 1992) or S. torquatus (FERIA-ORTÍZ et al. 2001). Our results showed that a high percentage of individuals from La Manzana (55%) and El Enzuelado (39%) consumed a high proportion of plant material, but the males ate a higher percentage than females. These results have been explained in other lizard species in three ways, (i) plant material provides a significant amount of water in dry environments (Mén-DEZ-DE LA CRUZ et al. 1992, SAZIMA et al. 2005, SERRANO-CARDOZO et al. 2008), (ii) consumption of plant material is an additional source of food when insect abundance decreases in the environment (GREENE 1982, BÚRQUEZ et al. 1986), and (iii) consumption of plant material enhances the digestive process of these individuals (BúRQUEZ et al. 1986).

The composition of the diet between populations was similar; and this pattern also was maintained between sexes and seasons. The number of consumed prey categories and their abundance was higher in the dry season than the wet season. This result was similar to those found in other lizard species, such as E. multifasciata (NGO et al. 2015), A. oculatus COPE, 1879 (JANZEN & SCHOENER 1968), and A. nebulosus (HERNÁNDEZ-SALINAS et al. 2016), but different to those reported in S. torquatus (FERIA-ORTÍZ et al. 2001) and X. mendozai (ZAMORA-ABREGO & ORTEGA-LEÓN 2016). Similarities or differences could be explained by characteristics of the environments these lizards inhabit, such as precipitation and temperature, which regulate diversity and abundance of insects (food), and, ultimately, the dietary composition of lizards (LEYTE-MANRIQUE & RAMÍREZ-BAUTISTA 2010, HERNÁNDEZ-SALINAS et al. 2016, ZAMORA-ABREGO & ORTEGA-LEÓN 2016). Seasonal variation occurred in lizards from both populations (Fig. 1). In La Manzana, the frequency of Hymenoptera decreased during the wet season, but the opposite pattern was observed for Coleoptera. In El Enzuelado, the consumption of Coleoptera increased during the wet season, but Hymenoptera and Coleoptera were more consumed than Coleoptera during the dry season (Fig. 1). This pattern has been reported in other species of the genus Sceloporus (Brooks & Mitchell 1989, Serrano-Cardozo et al. 2008, GADSDEN et al. 2011). For example, SERRANO-CARDOZO et al. (2008) and GADSDEN et al. (2011) noticed seasonal changes in diet according to variation in precipitation. The latter variable triggered the increasing abundance of Hymenoptera, Isoptera, or Coleoptera, with these prey orders in turn reflected in the dietary composition of lizards (Ballinger & Ballinger 1979, Zamora-Abrego & Ortega-León 2016).

A similar dietary composition between sexes and populations showed low niche breadth values, but a high niche overlap. These data indicated a specialist diet, because although food availability in the environment was not assessed, our numbers showed that there exists a preference for a few prey categories. Lizards from La Manzana consumed a lower number of prey categories (Hymenoptera, Coleoptera and plant material) than lizards from El Enzuelado (Hymenoptera, Coleoptera, Orthoptera and plant material). Consumption of these prey types by lizards from both populations could be explained by the presence of the former all year round; this way lizards can obtain the high nutritional values that they need for their activities, such as growth, tissue repair, and reproduction (LEYTE-MAN-RIQUE & RAMÍREZ-BAUTISTA 2010, CRUZ-ELIZALDE et al. 2014).

Food variation could be affected by environmental factors, such as precipitation (BALLINGER & BALLINGER 1979), whereas body size (NGO et al. 2014), as well as dimension of the mandibular structure (GADSDEN et al. 2011, NGO et al. 2015), will determine the size and type of prey consumed. Differences found in stomach content volume between populations and positive correlations between prey size and lizard jaw dimensions (only the population of El Enzuelado) could be related to morphological variation of males and females from both populations, as occur in other populations of this species (RAMÍREZ-BAUTISTA et al. 2014, GARCÍA-ROSALES et al. 2017). Likewise, morphological variation (size) could influence the feeding behavior of both populations, because individuals from La Manzana with a smaller SVL (see RAMÍREZ-BAUTISTA et al. 2014, GARCÍA-ROSALES et al. 2017) consumed a higher prey number than those from El Enzuelado with larger SVL (see RAMÍREZ-BAUTISTA et al. 2014, GARCÍA-ROSALES et al. 2017), suggesting that the lizards from La Manzana ate a larger amount of small prey than do lizards from El Enzuelado, which in turn ate fewer prey but with a larger size. This pattern was similar to that seen in other lizard species (*Aspidoscelis sacki* WIEGMANN, 1834 [ALDAPE-LÓPEZ et al. 2009]; *Eutropis multifasciata* [NGO et al. 2015]).

Food is a source of energy that influences reproduction (BALLINGER & BALLINGER 1979, LÓPEZ-JURI et al. 2015). Variation in food intake was found when comparing stomach content volume of females with different stages of reproductive cycle (vitellogenesis, embryonic development and post-partum; RAMÍREZ-BAUTISTA et al. 2014); females from both populations showed a greater stomach content volume during post-partum. In this stage, fat body mass is smaller (March-April) and increases at the beginning of the vitellogenic period (July-November). Fat body mass reaches its maximum size and remains constant until embryonic development (November-April; RAMÍREZ-BAUTISTA et al. 2014). In the latter period, there is a considerable decrease of fat body mass, which coincides with the smallest size of stomach content for both populations. This pattern has been reported in other species in the genus, such as S. mucronatus (Méndez-De LA CRUZ et al. 1992), S. torquatus (FERIA-ORTÍZ et al. 2001), and S. grammicus (LEYTE-MANRIQUE & RAMÍREZ-BAUTISTA 2010), as well as in other genera, such as Liolaemus crepuscularis ABDALA & DÍAZ-GÓMEZ, 2006 (SEMHAN et al. 2013) and Tupinambis rufescens GÜNTHER, 1871 (LÓPEZ-JURI et al. 2015). The fact that small food content volumes were reported during gestation could be explained by the limited space being allocated mostly for the pregnancy related process (MéNDEZ-DE LA CRUZ et al. 1992), when appetite is inhibited by high production of progesterone (CREWS & GARRICK 1980), and also, it is in this period when the foraging activity decreases (FERIA-ORTÍZ et al. 2001, GADSDEN et al. 2011). The postpartum stage (April) coincides with high insect abundance (spring), since this is the stage when females begin both the feeding activity (BALLINGER & BALLINGER 1979) and the storage of fat body mass for the next reproductive period (RAMÍREZ-BAUTISTA et al. 2008, 2014).

In conclusion, our results showed that *S. minor* has an omnivorous diet composed primarily of insects and plant material. This species, however, consumes more frequently certain types of prey; in both populations, sexes, and seasons, the lizards showed a high preference for prey items found in a few categories. Also, our results showed that the volume of stomach content in females varied significantly through the three stages of the reproductive cycle, vitellogenesis, embryonic development, and post-reproductive period, having a smaller stomach volume when embryos were present. This study increases the knowledge on food ecology of *S. minor* at both the species and population level. It also provides information on the effect of food (ener-

gy) on the female reproductive period throughout the year. As has been previously noticed (STEPHENSON 2010, RAMÍ-REZ-BAUTISTA et al. 2014, GARCÍA-ROSALES et al. 2017), there are different morphs (colour patterns) in the males of these populations, which differ in various morphological and behavioral attributes (STEPHENSON 2010). Therefore, it is necessary to carry out ecological studies contemplating different years, populations, age class, sex, and morphs to explain variations in the diet at both intra- and interpopulational levels (STEPHENSON & RAMÍREZ-BAUTISTA 2012, GARCÍA-ROSALES et al. 2017).

Acknowledgements

We thank N. P. PAVÓN, A. CÓRDOBA, P. O. AGUILAR and F. J. MANJARREZ for academic support. This study is part of the PhD research of the senior author (AGR), in the program Biodiversidad y Conservación at the Universidad Autónoma del Estado de Hidalgo, México. A scholarship was granted to AGR (Number 266937) by CONACyT. We thank Programa para el Desarrollo Profesional Docente (PRODEP). We also thank LARRY D. WIL-SON and an anonymous reviewer for their insightful comments on the manuscript.

References

- ABDALA, C. S. & J. M. DIAZ-GÓMEZ (2006): A new species of the Liolaemus darwinii group (Iguania: Liolaemidae) from Catamarca Province, Argentina. – Zootaxa, 1317: 21–33.
- Acosta, M. (1982): Índice para el estudio de nicho trófico. Ciencias Biológicas, Academia de Ciencias de Cuba, 7: 125–127.
- ALDAPE-LÓPEZ, C. T., E. LAZCANO-HERNÁNDEZ, & M. MARTÍ-NEZ-CORONEL (2009): Composición de la dieta de Aspidoscelis sacki de Zaachila, Oaxaca. – Boletín de la Sociedad Herpetológica Mexicana, 17: 73–87.
- BAIRD, S. F. & C. GIRARD (1852): Characteristics of some new reptiles in the museum of the Smithsonian Institution. – Proceedings of the Academy of Natural Sciences of Philadelphia, 6: 68–70 (part 1); 125–129 (part 2).
- BALLINGER, R. E. (1977): Reproductive strategies: food availability as a source of proximal variation in a lizard. – Ecology, **58**: 628–635.
- BALLINGER, R. E. (1981): Food limiting effects in populations of Sceloporus jarrovii (Iguanidae). – Southwestern Naturalist, 25: 554–557.
- BALLINGER, R. E. & J. D. CONGDON (1980): Food resource limitation of body growth rates in *Sceloporus scalaris* (Sauria: Iguanidae). – Copeia, **1980**: 924–923.
- BALLINGER, R. E. & R. A. BALLINGER (1979): Food resource utilization during periods of low and high food availability in *Sceloporus jarrovii* (Sauria: Iguanidae). – The Southwestern Naturalist, 24: 347–363.
- BARBAULT, R. & M. E. MAURY (1981): Ecological organization of a Chihuahuan Desert lizard community. – Oecologia, 51: 335– 342.
- BENABIB, M. (1994): Reproduction and lipid utilization of tropical population of *Sceloporus variabilis*. – Herpetological Monographs, 8: 160–180.

- BROOKS, G. R. & J. C. MITCHELL (1989): Predator-prey size relations in three species of lizards from Sonora, México. – Southwestern Naturalist, 34: 541–546.
- BÚRQUEZ, A., O. FLORES-VILLELA & A. HERNÁNDEZ (1986): Herbivory in a small iguanid lizard, *Sceloporus torquatus* torquatus. – Journal of Herpetology, **20**: 262–264.
- COOPER, W. E. JR. (1995): Foraging mode, prey chemical discrimination, and phylogeny in lizards. – Animal Behavior, 50: 973– 985.
- COOPER, W. E. JR. & M. J. WHITING (2000): Ambush and active foraging modes both occur in the scincid genus *Mabuya*. Copeia, **2000**: 112–118.
- COPE, E. D. (1875): Check-list of North American Batrachia and Reptilia with a systematic list of the higher groups and an essay on geographic distribution based on the specimens in the United States National Museum. – Bulletin of the United States National Museum, 1: 1–104.
- COPE, E. D. (1879): Eleventh contribution to the herpetology of tropical America. – Proceedings of the American Philosophical Society, **18**: 261–277.
- COPE, E. D. (1885): A contribution to the herpetology of Mexico. – Proceedings of the American Philosophical Society, **22**: 379–404.
- CREWS, D. & L. D. GARRICK (1980): Methods of inducing reproduction in captive reptiles. pp. 49–70 in: MURPHY, J. B. & J. T. COLLINS (eds): Reproductive biology and diseases of captive reptiles. Society for the Study of Amphibians and Reptiles, Kansas.
- CRUZ-ELIZALDE, R., A. RAMÍREZ-BAUTISTA, U. HERNÁNDEZ-SALINAS, C. SOSA-VARGAS, J. D. JOHNSON & V. MATA-SILVA (2014): Sexual dimorphism and natural history of the Western Mexico Whiptail, Aspidoscelis costata (Squamata: Teiidae), from Isla Isabela, Nayarit, Mexico. – North-Western Journal of Zoology, 10: 374–381.
- DU, W., T. R. ROBBINS, D. A. WARNER, T. LANGKILDE & R. SHINE (2014): Latitudinal and seasonal variation in reproductive effort of the eastern fence lizard (*Sceloporus undulatus*). – Integrative Zoology, **9**: 360–371.
- DUNHAM, A. E. (1982): Demographic and life-history variation among populations of the iguanid lizard *Urosaurus ornatus*: implications for the study of life-history phenomena in lizards. – Herpetologica, **38**: 208–221.
- DURÉ, M. I., A. I. KEHR & E. F. SCHEFER (2009): Niche overlap and resource partitioning among five sympatric bufonids (Anura: Bufonidae) from northeastern Argentina. – Phyllomedusa, **8**: 27–39.
- DURTSCHE, R. D. (1995): Foraging ecology of the fringe-toed lizard, *Uma inornata*, during periods of high and low food abundance. – Copeia, **1995**: 915–926.
- DUTRA, F., C. C. SIQUEIRA, D. VRCIBRADIC, M. C. KIEFER & C. F. D. ROCHA (2011): Plant consumption of insular and mainland populations of a tropical lizard. – Herpetologica, 67: 32–45.
- FERIA-ORTIZ, M., A. NIETO-MONTES DE OCA & I. SALGADO-UGARTE (2001): Diet and reproductive biology of the viviparous lizard *Sceloporus torquatus torquatus* (Squamata: Phrynosomatidae). – Journal of Herpetology. **35**: 104–112.
- GADSDEN, H., J. L. ESTRADA-RODRÍGUEZ, D. A. QUEZADA-RIV-ERA & S. V. LEYVA-PACHECO (2011): Diet of the yarrow's spiny lizard *Sceloporus jarrovii* in the Central Chihuahuan Desert. – The Southwestern Naturalist. **56**: 89–94.

- GADSDEN-ESPARZA, H. & L. PALACIOS-ORONA (1995): Variación de la alimentación de *Sceloporus undulatus consobrinus* (Reptilia: Phrynosomatidae) en el Bolsón de Mapimí, México. – Boletín de la Sociedad Herpetológica Mexicana, **6**: 32–39.
- GARCÍA-ROSALES, A., A. RAMÍREZ-BAUTISTA, B. P. STEPHENSON, R. N. MEZA-LÁZARO & A. NIETO-MONTES DE OCA (2017): Comparative morphology and genetics of two populations of spiny lizards (genus *Sceloporus*) from Central Mexico. – Zoologischer Anzeiger, **267**: 21–30.
- GREENE, H. W. (1982): Dietary and phenotypic diversity in lizards: why are some organisms specialized. – pp. 107–128 in: MOSSAKOWSKI, D. & G. ROTH (eds): Environmental adaptation and evolution. – Gustav Fischer, New York.
- GÜNTHER, A. (1871): Description of a new species of Tejus (*Tejus rufescens*) from Mendoza. Proceedings of the Zoological Society of London, **1871**: 541–543.
- HAWLENA, D. & V. PÉREZ-MELLADO (2009): Change your diet or die: Predator-induced shifts in insectivorous lizard feeding ecology. – Oecologia, **161**: 411–419.
- HERNÁNDEZ-SALINAS, U., A. RAMÍREZ-BAUTISTA, N. P. PAVÓN & L. F. ROSAS-PACHECO (2014): Morphometric variation in island and mainland populations of two lizard species from the Pacific Coast of Mexico. – Revista Chilena de Historia Natural, **87**: 21.
- HERNÁNDEZ-SALINAS, U., A. RAMÍREZ-BAUTISTA & R. CRUZ-ELIZALDE (2016): Variation in feeding habits of the arboreal lizard *Anolis nebulosus* (Squamata: Dactyloidae) from island and mainland populations in Mexican Pacific. – Copeia, **104**: 831–837.
- HERREL, A., E. DE GRAUW & J. A. LEMOS-ESPINAL (2001): Head shape and bite performance in xenosaurid lizards. – Journal of Experimental Zoology, **290**: 101–107.
- HORVÁTHOVÁ, T., C. R. COONEY, P. S. FITZE, T. A. OKSANEN, D. JELIC, I. GHIRA, T. ULLER & D. JANDZIK (2013): Length of activity season drives geographic variation in body size of a widely distributed lizard. – Ecology and Evolution, **3**: 2424–2442.
- HUEY, R. B. & E. R. PIANKA (1981): Ecological consequences of foraging mode. Ecology **62**: 991–999.
- HURLBERT, H. S. (1978): The measurement of niche overlap and some relatives. Ecology, **59**: 67–77.
- JANZEN, D. H. & T. W. SCHOENER (1968): Differences in insect abundance and diversity between wetter and drier sites during a tropical dry season. – Ecology, **49**: 96–110.
- KREBS, C. J. (1999): Ecological Methodology. Available from: http://www.exetersoftware.com/cat/ecometh/ecomethodology.html
- KUHL, H. (1820): Beiträge zur Zoologie und vergleichenden Anatomie. – Hermannsche Buchhandlung, Frankfurt.
- LEYTE-MANRIQUE, A. & A. RAMÍREZ-BAUTISTA (2010): Diet of two populations of *Sceloporus grammicus* (Squamata: Phrynosomatidae) from Hidalgo, Mexico. – The Southwestern Naturalist, 55: 98–103.
- LÓPEZ-JURI, G., S. NARETTO, A. C. MATEOS, M. CHIARAVIGLIO & G. CARDOZO (2015): Influence of Life History Traits on Trophic Niche Segregation between Two Similar Sympatric *Tupinambis* Lizards. – South American Journal of Herpetology, **10**: 132–142.
- MCLAUGHLIN, R. L. (1989): Search modes of birds and lizards: Evidence for alternative movement patterns. – The American Naturalist, **133**: 654–670.

- MÉNDEZ-DE LA CRUZ, F. R., G. CASAS-ANDREU & M. VILLA-GRÁN-SANTA CRUZ (1992): Variación anual en la alimentación y condición física de *Sceloporus mucronatus* (Sauria: Iguanidae) en la sierra del Ajusco, Distrito Federal, México. – The Southwestern Naturalist, **37**: 349–355.
- MICHAUD, E. J. & A. C. ECHTERNACHT (1995): Geographic variation in the life history of the lizard *Anolis carolinensis* and support for the pelvic constraint model. – Journal of Herpetology, **29**: 86–97.
- MILES, D. B., J. B. LOSOS & D. J. IRSCHICK (2007): Morphology, performance, and foraging mode. – pp. 49–93 in: REILLY S. M., L. D. MCBRAYER & D. B. MILES (eds): Lizard ecology: the evolutionary consequences of foraging mode. – Cambridge University Press, Cambridge.
- NGO, C. D., B. V. NGO, P. B. TRUONG & L. D. DUONG (2014): Sexual size dimorphism and feeding ecology of *Eutropis multifasciata* (Reptilia: Squamata: Scincidae) in the Central Highlands of Vietnam. – Herpetological Conservation and Biology, **9**: 322–333.
- NGO, C. D., B. V. NGO, T. T. HOANG, T. T. T. NGUYEN & H. P. DANG (2015): Feeding ecology of the common sun skink, *Eutropis multifasciata* (Reptilia: Squamata: Scincidae), in the plains of central Vietnam. – Journal of Natural History, **49**: 2417–2436.
- NIETO-MONTES DE OCA, A., U. O. GARCÍA-VÁZQUEZ, J. J. ZÚÑI-GA-VEGA & W. SCHMIDT-BALLARDO (2013): A new species of *Xenosaurus* (Squamata: Xenosauridae) from the Sierra Gorda Biosphere Reserve of Querétaro, Mexico. – Revista Mexicana de Biodiversidad, **84**: 485–498.
- PARKER, W. S. & E. R. PIANKA (1975): Comparative ecology of populations of the lizard *Uta stansburiana*. Copeia, **1975**: 615–632.
- PAVÓN, N. P. & M. MEZA-SÁNCHEZ (2009): Cambio climático en el Estado de Hidalgo. – Universidad Autónoma del Estado de Hidalgo, Pachuca.
- PERRY, G. (2007): Movement patterns in lizards: Measurement, modality, and behavioral correlates. – pp. 13–48 in: REILLY, A. M., L. B. MCBRAYER & D. B. MILES (eds): Lizard Ecology. – Cambridge University Press, Cambridge.
- PIANKA, E. R. (1973): The structure of lizard communities. Annual Review of Ecology and Systematics, 4: 53–74.
- PIANKA, E. R. & L. J. VITT (2003): Lizards windows to the evolution of diversity. – University of California Press.
- PYKE, G. H., H. R. PULLIAM & E. L. CHARNOV (1977): Optimal foraging: a selective review of theory and tests. The Quarterly Review of Biology, **52**: 137–154.
- RAMÍREZ-BAUTISTA, A., B. P. STEPHENSON, C. SERRANO-MUÑOZ, R. CRUZ-ELIZALDE & U. HERNÁNDEZ-SALINAS (2014): Reproduction and sexual dimorphism in two populations of the polymorphic spiny lizard *Sceloporus minor* from Hidalgo, México. – Acta Zoológica, **95**:397–408.
- RAMÍREZ-BAUTISTA, A., O. RAMOS-FLORES, B. P. STEPHENSON & G. R. SMITH (2008): Reproduction and sexual dimorphism in two populations of *Sceloporus minor* of the Guadalcázar Region, San Luis Potosí, México. – The Herpetological Journal, 18: 121–127.
- REILLY, S. M., L. B. MCBRAYER & D. B. MILES (2007): Lizard Ecology: The evolutionary consequences of foraging mode. – Cambridge. Cambridge University Press.
- RZEDOWSKI, J. (1978): Vegetación de México. Limusa Wiley, México.

- SAZIMA, I., C. SAZIMA & M. SAZIMA (2005): Little dragon prefers flowers to maidens: a lizard that laps nectar and pollinates trees. – Biota Neotropical, **5**: 185–192.
- SCHOENER, T. W. (1971): Theory of feeding strategies. Annual Review of Ecology and Systematics, 2: 369–404.
- SEMHAN, R. V., M. HALLOY & C. R. ABDALA (2013): Diet and reproductive states in a high altitude neotropical lizard, *Liolaemus crepuscularis* (Iguania: Liolaemidae). – South American Journal of Herpetology, 8: 102–108.
- SERRANO-CARDOZO, V. H., J. A. LEMOS-ESPINAL & G. R. SMITH (2008): Comparative diet of three sympatric *Sceloporus* in the semiarid Zapotitlán Valley, Mexico. – Revista Mexicana de Biodiversidad, **79**: 427–434.
- SIMON, C. A. (1975): The influence of food abundance on territory size in the iguanid lizard *Sceloporus jarrovii*. Ecology, 56: 993–998.
- SIQUEIRA, C. C., M. C. KIEFER, M. VAN-SLUYS & C. F. DUARTE-ROCHA (2013): Variation in the diet of the lizard *Tropidurus torquatus* along its coastal range in Brazil. – Biota Neotropical, 13: 93–101.
- SMITH, D. D. & W. W. MILSTEAD (1971): Stomach analysis of the crevice spiny lizard (*Sceloporus poinsetti*). – Herpetologica, 27: 147–149.
- STEPHENSON, B. (2010): A study of the biological significance of a male color polymorphism in the lizard *Sceloporus minor*. – Ph.D. Dissertation. University of Miami, Coral Gables, FL, USA.
- STEPHENSON, B. & A. RAMÍREZ-BAUTISTA (2012): Did sexually dimorphic dorsal coloration evolve by a pre-existing bias in males in the lizard *Sceloporus minor*? – Evolutionary Ecology, 26: 1277–1291.
- TRIPLEHORN, C. A. & N. F. JOHNSON (2005): Borror and Delong's introduction to the study of insects. – Brooks/Cole Publications. USA.
- UETZ, P., P. FREED & J. HOŠEK 2018. The Reptile Database. Available at http://www.reptile-database.org, accessed Nov 14, 2018.
- VITT, L. J. & E. R. PIANKA (2005): Deep history impacts presentday ecology and biodiversity. – PNAS, 102: 7877–7881.
- VITT, L. J. & G. R. COLLI (1994): Geographical ecology of a neotropical lizard: *Ameiva ameiva* (Teiidae) in Brazil. – Canadian Journal of Zoology, **72**: 1986–2008.
- VITT, L. J. & J. P. CALDWELL (2009): Herpetology: An Introductory Biology of Amphibians and Reptiles. – Elsevier Academic Press, Massachusetts.
- WASIOLKA, B., N. BLAUM, F. JELTSCH & J. HENSCHEL (2009): Behavioural responses to the lizard *Pedioplanis l. lineoocellata* to overgrazing. – Acta Oecologica, **35**: 157–162.
- WIED-NEUWIED, M. P. (1820): Reise nach Brasilien in den Jahren 1815 bis 1817. – Heinrich Ludwig Bronner, Frankfurt.
- WIEGMANN, A. F. A. (1828): Beiträge zur Amphibienkunde. Isis 21: 364–383.
- WIEGMANN, A. F. A. (1834): Herpetologia Mexicana, seu descriptio amphibiorum novae hispaniae, quae itineribus comitis de Sack, Ferdinandi Deppe et Chr. Guil. Schiede im Museum Zoologicum Berolinense Pervenerunt. – Pars prima, saurorum species. Berlin, Germany.
- WIENS, J. J., T. W. REEDER & A. NIETO-MONTES DE OCA (1999): Molecular phylogenetics and evolution of sexual dichromatism among populations of the Yarrow's spiny lizard (*Sceloporus jarrovii*). – Evolution, 53: 1884–1897.

- ZAMORA-ABREGO, J. G. & A. M. ORTEGA-LEÓN (2016): Ecología trófica de la lagartija *Xenosaurus mendozai* (Squamata: Xenosauridae) en el estado de Querétaro, México. – Revista Mexicana de Biodiversidad, 87: 140–149.
- ZAR, J. H. (1999): Biostatistical analysis. Prentice-Hall New Jersey, United States.

AARON GARCÍA-ROSALES et al.

Appendix 1

Number of vouchers of the individuals used in this work.

Locality	Sex	Voucher
La Manzana	Male	ZIMABR 1Å, ZIMABR 6Å, ZIMABR 7Å, ZIMMAY 9Å, ZIMMAY 10Å, ZIMMAY 12Å, ZIMJUN 14Å, ZIMJUN 15Å, ZIMJUN 16Å, ZIMJUL 20Å, ZIMJUL 21Å, ZIMJUL 25Å, ZIMAGO 27Å, ZIMAGO 29Å, ZIMAGO 31Å, ZIMSEP 33Å, ZIMSEP 35Å, ZIMSEP 37Å, ZIMOCT 38Å, ZIMOCT 40Å, ZIMNOV 47Å, ZIMDIC 53Å, ZIMDIC 54Å, ZIMENE 57Å, ZIMENE 59Å, ZIMENE 61Å, ZIMFEB 63Å, ZIMFEB 64Å, ZIMFEB 67Å, ZIMMZO 68Å, ZIMMZO 69Å, and ZIMMZO 71Å
La Manzana	Female	ZIMABR 2 \bigcirc , ZIMABR 3 \bigcirc , ZIMABR 4 \bigcirc , ZIMABR 5 \bigcirc , ZIMMAY 8 \bigcirc , ZIMMAY 11 \bigcirc , ZIMMAY 13 \bigcirc , ZIMJUN 17 \bigcirc , ZIMJUN 18 \bigcirc , ZIMJUN 19 \bigcirc , ZIMJUL 22 \bigcirc , ZIMJUL 23 \bigcirc , ZIMJUL 24 \bigcirc , ZIMAGO 26 \bigcirc , ZIMAGO 28 \bigcirc , ZIMAGO 30 \bigcirc , ZIMSEP 32 \bigcirc , ZIMSEP 34 \bigcirc , ZIMSEP 36 \bigcirc , ZIMOCT 39 \bigcirc , ZIMOCT 41 \bigcirc , ZIMOCT 42 \bigcirc , ZIMNOV 43 \bigcirc , ZIMNOV 46 \bigcirc , ZIMNOV 48 \bigcirc , ZIMNOV 49 \bigcirc , ZIMDIC 50 \bigcirc , ZIMDIC 51 \bigcirc , ZIMDIC 52 \bigcirc , ZIMDIC 55 \bigcirc , ZIMENE 56 \bigcirc , ZIMENE 58 \bigcirc , ZIMENE 60 \bigcirc , ZIMFEB 62 \bigcirc , ZIMFEB 65 \bigcirc , ZIMFEB 66 \bigcirc , ZIMMZO 70 \bigcirc , ZIMMZO 72 \bigcirc , and ZIMMZO 73 \bigcirc
El Enzuelado	Male	MEZTABR 2Å, MEZTABR 3Å, MEZTABR 6Å, MEZTMAY 7Å, MEZTMAY 9Å, MEZTMAY 11Å, MEZTJUN 15Å, MEZTJUN 18Å, MEZTJUN 19Å, MEZTJUL 21Å, MEZTJUL 22Å, MEZ- TJUL 25Å, MEZTAGO 26Å, MEZTAGO 29Å, MEZTAGO 30Å, MEZTAGO 32Å, MEZTSEP 34Å, MEZTSEP 36Å, MEZTSEP 38Å, MEZTOCT 41Å, MEZTOCT 42Å, MEZTOCT 43Å, MEZTNOV 45Å, MEZTNOV 47Å, MEZTNOV 49Å, MEZTDIC 51Å, MEZTDIC 52Å, MEZTDIC 54Å, MEZ- TENE 58Å, MEZTENE 59Å, MEZTFEB 63Å, MEZTFEB 66Å, MEZTFEB 67Å, MEZTMZO 72Å, MEZTMZO 73Å, and MEZTMZO 74Å
El Enzuelado	Female	MEZTABR 1 \bigcirc , MEZTABR 4 \bigcirc , MEZTABR 5 \bigcirc , MEZTMAY 8 \bigcirc , MEZTMAY 10 \bigcirc , MEZTMAY 12 \bigcirc , MEZTMAY 13 \bigcirc , MEZTJUN 14 \bigcirc , MEZTJUN 16 \bigcirc , MEZTJUN 17 \bigcirc , MEZTJUL 20 \bigcirc , MEZTJUL 23 \bigcirc , MEZTJUL 24 \bigcirc , MEZTAGO 27 \bigcirc , MEZTAGO 28 \bigcirc , MEZTAGO 31 \bigcirc , MEZTSEP 33 \bigcirc , MEZTSEP 35 \bigcirc , MEZTSEP 37 \bigcirc , MEZTOCT 39 \bigcirc , MEZTOCT 40 \bigcirc , MEZTOCT 44 \bigcirc , MEZTNOV 46 \bigcirc , MEZTNOV 48 \bigcirc , MEZTNOV 50 \bigcirc , MEZTDIC 53 \bigcirc , MEZTDIC 55 \bigcirc , MEZTDIC 56 \bigcirc , MEZTENE 57 \bigcirc , MEZTENE 61 \bigcirc , MEZTENE 62 \bigcirc , MEZTFEB 64 \bigcirc , MEZTFEB 65 \bigcirc , MEZTFEB 68 \bigcirc , MEZTMZO 69 \bigcirc , MEZTMZO 70 \bigcirc , and MEZTMZO 71 \bigcirc

Appendix 2

Dietary composition of *Sceloporus minor* from La Manzana and El Enzuelado by seasons (Dry [October–May] and Rainy [June–September]). N = number of items, F = frequency of occurrence, W = weight (g) of prey category, and ViI = Value of feeding importance. A = adult, L = larvae.

				La M	anzana				El Enzuelado								
Prey Categories	Dry					Rainy				Dry				Rainy			
	Ν	F	W	ViI	Ν	F	W	ViI	Ν	F	W	ViI	Ν	F	W	ViI	
Araneae	2	2	0.008	0.021					2	2	0.011	0.022	4	4	0.104	0.102	
Coleoptera (A)	95	30	0.767	0.546	77	20	1.431	0.994	118	35	4.230	0.944	101	23	1.742	1.297	
Coleoptera (L)	2	1	0.037	0.019					2	2	0.313	0.046					
Dermaptera	1	1	0.003	0.010					1	1	0.026	0.013					
Diptera	2	2	0.001	0.020													
Hemiptera	16	10	0.355	0.178	9	7	0.012	0.124	9	7	0.084	0.087	22	11	0.325	0.348	
Homoptera	8	4	0.005	0.047					1	1	< 0.001	0.011					
Hymenoptera	502	45	2.932	1.717	155	24	0.882	1.153	140	25	0.823	0.666	31	10	0.246	0.360	
Lepidoptera (A)	2	1	0.082	0.028	2	2	0.019	0.039									
Lepidoptera (L)	5	3	0.084	0.049	6	3	0.148	0.107	2	2	0.032	0.024	1	1	0.115	0.049	
Orthoptera	4	4	0.117	0.062	1	1	0.004	0.017	44	32	5.233	0.783	27	20	1.035	0.683	
Phasmida	1	1	0.105	0.031													
Gasteropoda													1	1	0.003	0.019	
Plant Material	16	16	0.585	0.273	23	23	0.600	0.566	23	23	2.060	0.405	5	5	0.177	0.140	
Totals	656	120	5.080		273	80	3.096		342	130	12.811		192	75	3.748		